3VA5211-5EC36-1AA0

## **Data sheet**



circuit breaker 3VA5 UL frame 250 breaking capacity class M 35kA @ 480 V 3-pole, line protection TM230, FTAM, In=110A overload protection Ir=110A fixed short-circuit protection Ii=5...10 x In UL489 SB (naval), 50 deg. cel. cable connection on both sides

Model			
product brand name	SENTRON		
product designation	Molded-case circuit breaker		
product designation / according to UL file	MFAM		
Product version	System protection		
design of the load switch / according to UL 489 / Heating, Air Conditioning, and Refrigeration circuit breaker (HACR Type)	Yes		
design of the load switch / according to UL 489 / High- Intensity-Discharge circuit breaker (HID Type)	No		
design of the load switch / according to UL 489 / Switching Duty circuit breaker (SWD Type)	No		
design of the overcurrent release	TM230		
protection function of the overcurrent release	LI		
number of poles	3		
General technical data			
operating voltage / at AC / rated value	690 V		
power loss [W] / maximum	23 W		
Active power loss / for rated value of the current / at AC / in hot operating state / per pole	7.53 W		
mechanical service life (switching cycles) / typical	20 000		
Electrical endurance (switching cycles) / at AC-1 / at 380/415 V 50/60 Hz	8 000		
Electrical endurance (switching cycles) / at AC-1 / at 690 V 50/60 Hz	4 000		
electrical endurance (switching cycles) / at 480 V	8 000		
electrical endurance (switching cycles) / at 600 V	4 000		
Neutral conductors / upgradeable/retrofittable	No		
ground-fault monitoring version	without		
product function			
<ul> <li>communication function</li> </ul>	No		
other measurement function	No		
Net Weight	2.248 kg		
Current			
marking / according to UL 489 / 100%-rated breaker	No		
operational current			
● at 40 °C	110 A		
● at 45 °C	107 A		
● at 50 °C	104 A		
● at 55 °C	100 A		
● at 60 °C	97 A		

<ul> <li>at 65 °C</li> <li>at 70 °C</li> </ul> Switching capacity according to IEC 60947	94 A 91 A M	_			
Switching capacity according to IEC 60947	M				
switching capacity class of the circuit breaker		M			
design of short-circuit protection	For switching power values in DC networks, see the 3VA molded case circuit breaker device manual; link to be found under Service & Support in the last chapter				
Switching capacity according to UL 489					
breaking capacity current					
● at 240 V	85 kA	85 kA			
● at 480 V	35 kA	35 kA			
● at 600 V	18 kA	18 kA			
Adjustable parameters					
Adjustable response value current / lg min.	110 A	1			
Adjustable response value current / lg min.	110 A	110 A			
Ground fault protection / tripping switchable / I2t=ON/OFF	No	No			
Mechanical Design					
height [in]	7.28 i	7.28 in			
Height	185 m	185 mm			
width [in]	4.13 i	4.13 in			
Width	105 m	105 mm			
depth [in]	3.27 i	3.27 in			
depth	83 mr	83 mm			
Connections					
arrangement of electrical connectors / for main current circuit	Front	Front connection			
type of electrical connection / for main current circuit	circula	circular conductor terminal on both sides			
Type of connectable conductor cross-section, round conductor terminal, stranded	1 x (6	1 x (6 AWG - 350 kcmil)			
Auxiliary circuit					
product component					
<ul> <li>undervoltage release</li> </ul>	No	No			
<ul> <li>voltage trigger</li> </ul>	No	No			
trip indicator	No	No			
number of CO contacts / for auxiliary contacts	0	0			
Accessories					
product extension / optional / motor drive	Yes	Yes			
Environmental conditions					
protection class IP / on the front	IP40	IP40			
ambient temperature					
<ul><li>during operation / minimum</li></ul>	-25 °C	-25 °C			
<ul><li>during operation / maximum</li></ul>	70 °C	70 °C			
<ul><li>during storage / minimum</li></ul>	-40 °C	-40 °C			
<ul> <li>during storage / maximum</li> </ul>	80 °C	80 °C			
Certificates					
certificate of suitability / as approval for NAVAL (no combat vessels) / supplement SB	Yes				
General Product Approval		EMC	Declaration of Conformity		



Confirmation









Marine / Shipping

other

## **Miscellaneous**



Information- and Downloadcenter (Catalogs, Brochures,...)

http://www.siemens.com/lowvoltage/catalogs

Industry Mall (Online ordering system)

https://mall.industry.siemens.com/mall/en/en/Catalog/product?mlfb=3VA5211-5EC36-1AA0

Service&Support (Manuals, Certificates, Characteristics, FAQs,...)

https://support.industry.siemens.com/cs/ww/en/ps/3VA5211-5EC36-1AA0

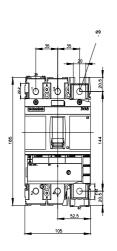
Image database (product images, 2D dimension drawings, 3D models, device circuit diagrams, ...) <a href="http://www.automation.siemens.com/bilddb/cax\_en.aspx?mlfb=3VA5211-5EC36-1AA0">http://www.automation.siemens.com/bilddb/cax\_en.aspx?mlfb=3VA5211-5EC36-1AA0</a>

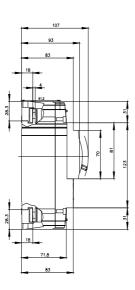
**CAx-Online-Generator** 

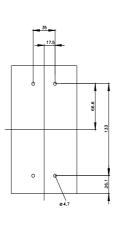
http://www.siemens.com/cax

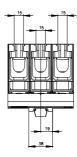
**Tender specifications** 

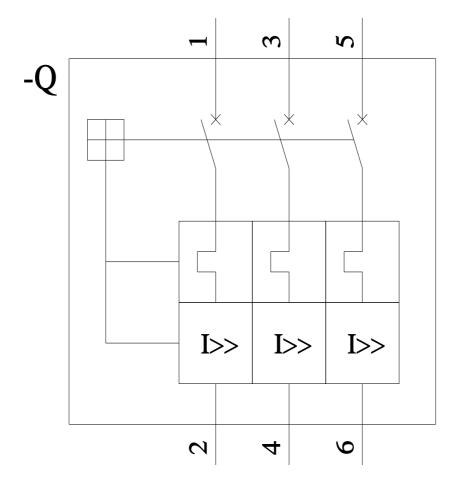
http://www.siemens.com/specifications

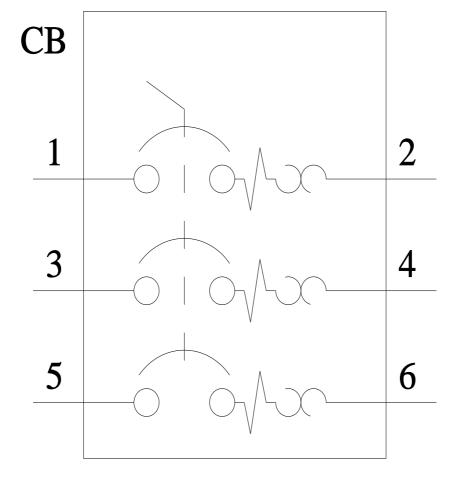












last modified: 7/15/2022 🖸