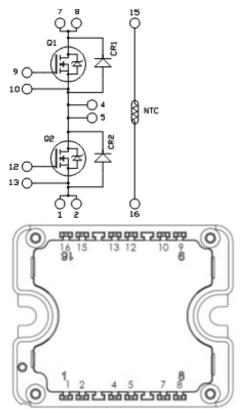


Phase Leg SiC MOSFET Power Module

Product Overview

The MSCSM170AM23CT1AG device is a 1700 V, 124 A phase leg silicon carbide (SiC) MOSFET power module.



Pins 1/2 ; 4/5 ; 7/8 must be shorted together.

All ratings at T_J = 25 °C, unless otherwise specified.

Caution: These devices are sensitive to electrostatic discharge. Proper handling procedures must be followed.

Features

The following are the key features of MSCSM170AM23CT1AG device:

- SiC Power MOSFET
 - High speed switching
 - Low R_{DS(on)}
 - Ultra low loss
- SiC Schottky Diode
 - Zero reverse recovery
 - Zero forward recovery
 - Temperature independent switching behavior
 - Positive temperature coefficient on VF
- Very low stray inductance
- Kelvin source for easy drive
- Internal thermistor for temperature monitoring
- Aluminum Nitride (AIN) substrate for improved thermal performance

Benefits

The following are the benefits of MSCSM170AM23CT1AG device:

- High efficiency converter
- Outstanding performance at high frequency operation
- Direct mounting to heatsink (isolated package)
- Low junction-to-case thermal resistance
- Solderable terminals both for power and signal for easy PCB mounting
- Low profile
- RoHS compliant

Applications

The following are the applications of MSCSM170AM23CT1AG device:

- · Welding converters
- Switched mode power supplies
- Uninterruptible power supplies
- EV motor and traction drive

1. Electrical Specifications

This section provides the electrical specifications of the MSCSM170AM23CT1AG device.

1.1 SiC MOSFET Characteristics (per SiC MOSFET)

The following table lists the absolute maximum ratings per SiC MOSFET of the MSCSM170AM23CT1AG device.

Symbol	Parameter		Maximum Ratings	Unit
V _{DSS}	Drain-Source voltage		1700	V
I _D	Continuous drain current	T _C = 25 °C	124 ¹	A
		T _C = 80 °C	98 ¹	
I _{DM}	Pulsed drain current		240	
V _{GS}	Gate-Source voltage		-10/23	V
R _{DS(on)}	Drain-Source ON resistance		22.5	mΩ
PD	Power dissipation	T _C = 25 °C	602	W

Table 1-1. Absolute Maximum Ratings

Note:

1. Specification of SiC MOSFET device but output current must be limited due to size of power connectors.

The following table lists the electrical characteristics per SiC MOSFET of the MSCSM170AM23CT1AG device.

 Table 1-2.
 Electrical Characteristics

Symbol	Characteristic	Test Conditions		Min	Тур	Max	Unit
I _{DSS}	Zero gate voltage drain current	V _{GS} = 0 V; V _{DS} = 1700 V	V	_	20	200	μA
R _{DS(on)}	Drain–Source on	V _{GS} = 20 V	T _J = 25 °C	—	17.5	22.5	mΩ
	resistance	I _D = 60 A	T _J = 175 °C	_	31	_	
V _{GS(th)}	Gate threshold voltage	$V_{GS} = V_{DS}; I_D = 5 \text{ mA}$		1.8	3.2	_	V
I _{GSS}	Gate–Source leakage current	V _{GS} = 20 V; V _{DS} = 0 V		_	_	200	nA

Electrical Specifications

The following table lists the dynamic characteristics per SiC MOSFET of the MSCSM170AM23CT1AG device.

Symbol	Characteristic	Test Conditions		Min	Тур	Max	Unit
C _{iss}	Input capacitance	V _{GS} = 0 V	V _{GS} = 0 V		6600	—	pF
C _{oss}	Output capacitance	V _{DS} = 1000 V		—	300	—	
C _{rss}	Reverse transfer capacitance	f = 1 MHz		_	20	_	
Qg	Total gate charge	V_{GS} = -5 V/20 V		-	356	_	nC
Q _{gs}	Gate-Source charge	V _{Bus} = 850 V		_	98	—	
Q _{gd}	Gate-Drain charge	I _D = 60 A		-	54	—	
T _{d(on)}	Turn-on delay time	T _J = 150 °C		_	24	_	ns
Tr	Rise time	V _{GS} = -5 V/20 V		—	17	—	
T _{d(off)}	Turn-off delay time	V _{Bus} = 900 V		_	35	_	
T _f	Fall time	I _D = 100 A R _{GON} = 2.4 Ω R _{GOFF} = 1.4 Ω	R _{GON} = 2.4 Ω		19	_	
Eon	Turn-on energy	V _{GS} = -5 V/20 V	T _J = 150 °C	-	2.2	—	mJ
E _{off}	Turn-off energy	V _{Bus} = 900 V I _D = 100 A R _{GON} = 2.4 Ω R _{GOFF} = 1.4 Ω	T _J = 150 °C	_	0.33	—	
R _{Gint}	Internal gate resistanc	e		-	2.93	-	Ω
R _{thJC}	Junction-to-case therm	nal resistance		—	—	0.25	°C/W

Table 1-3. Dynamic Characteristics

The following table lists the body diode ratings and characteristics per SiC MOSFET of the MSCSM170AM23CT1AG device.

Table 1-4. Body Diode Ratings and Characteristics

Symbol	Characteristic	Test Conditions	Min	Тур	Мах	Unit
V_{SD}	Diode forward voltage	V_{GS} = 0 V; I _{SD} = 60 A		3.7	—	V
		V_{GS} = -5 V; I_{SD} = 60 A	_	3.9	—	
t _{rr}	Reverse recovery time	I _{SD} = 60 A		27	_	ns
Q _{rr}	Reverse recovery charge	V_{GS} = -5 V		1300	—	nC
I _{rr}	Reverse recovery current	V _R = 900 V di _F /dt = 2000 A/μs	—	92	—	A

Electrical Specifications

1.2 SiC Schottky Diode Characteristics (per SiC Diode)

The following table lists the SiC Schottky diode ratings and characteristics of the MSCSM170AM23CT1AG device.

Symbol	Characteristic	Test Conditions		Min	Тур	Max	Unit
V _{RRM}	Peak repetitive reverse vol	tage		—	—	1700	V
I _{RRM}	Reverse leakage current	V _R = 1700 V	T _J = 25 °C	_	20	400	μA
			T _J = 175 °C	_	300	—	
I _F	DC forward current	—	T _C = 125 °C	_	60	—	A
V _F	Diode forward voltage	I _F = 60 A	T _J = 25 °C	_	1.5	1.8	V
			T _J = 175 °C	_	2.3	—	
Q _C	Total capacitive charge	V _R = 900 V		_	460	_	nC
С	Total capacitance	f = 1 MHz, V _R = 6	000 V	_	334	—	pF
		f = 1 MHz, V _R = 9	900 V	_	276	_	
R _{thJC}	Junction-to-case thermal re	esistance		_	-	0.276	°C/W

1.3 Thermal and Package Characteristics

The following table lists the thermal and package characteristics of the MSCSM170AM23CT1AG device.

Table 1-6. Thermal and Package Characteristics

Symbol	Characteristic	Characteristic			Max	Unit
V _{ISOL}	RMS isolation voltage, any terminal to ca	se t = 1 min, 5	0 Hz/60 Hz	4000	—	V
TJ	Operating junction temperature range			-40	175	°C
T _{JOP}	Recommended junction temperature und	Recommended junction temperature under switching conditions			T _{Jmax} –25	
T _{STG}	Storage case temperature			-40	125	
T _C	Operating case temperature			-40	125	
Torque	Mounting torque	To heatsink	M4	2	3	N.m
Wt	Package weight	Package weight			80	g

Electrical Specifications

The following table lists the temperature sensor NTC of the MSCSM170AM23CT1AG device.

Table 1-7. Temperature Sensor NTC

Symbol	Characteristics	5	Min	Тур	Мах	Unit
R ₂₅	Resistance at 2	5 °C		50	_	kΩ
$\Delta R_{25}/R_{25}$	—		_	5	_	%
B _{25/85}	T ₂₅ = 298.15 K		_	3952	_	К
$\Delta B/B$	—	T _C = 100 °C	_	4	_	%

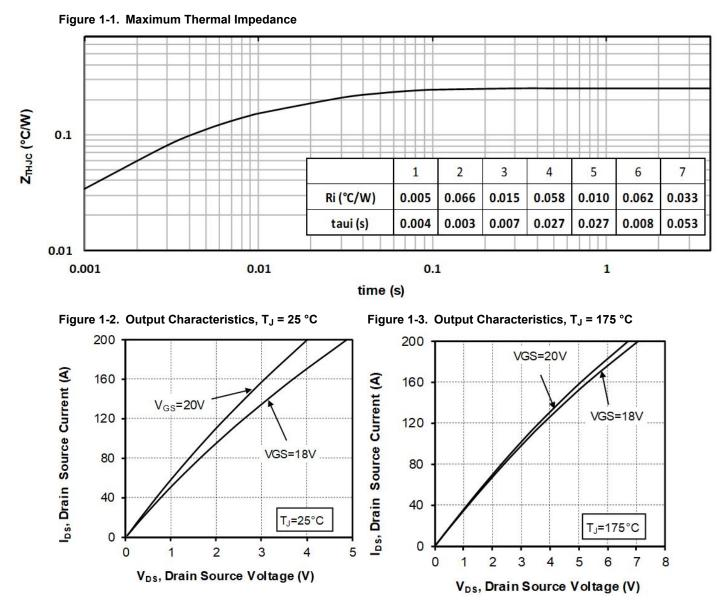
$$R_{T} = \frac{R_{25}}{\exp\left[B_{25/85}\left(\frac{1}{T_{25}} - \frac{1}{T}\right)\right]}$$
 T: Thermistor temperature
R_T: Thermistor value at T

Note: See application note APT0406—Using NTC Temperature Sensor Integrated into Power Module for more information.

Electrical Specifications

1.4 Typical SiC MOSFET Performance Curve

This section shows the typical SiC MOSFET performance curves of the MSCSM170AM23CT1AG device.



Electrical Specifications

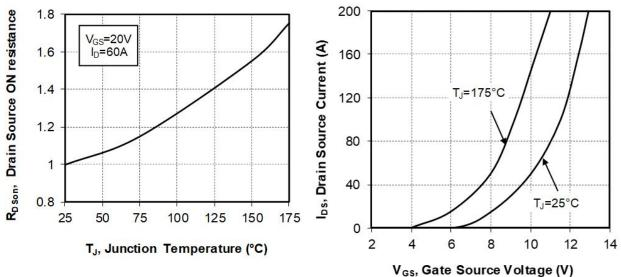
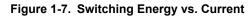
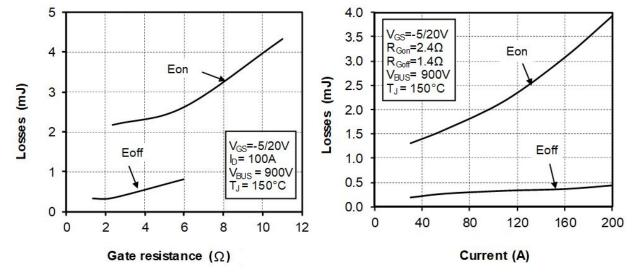




Figure 1-5. Transfer Characteristics







Electrical Specifications

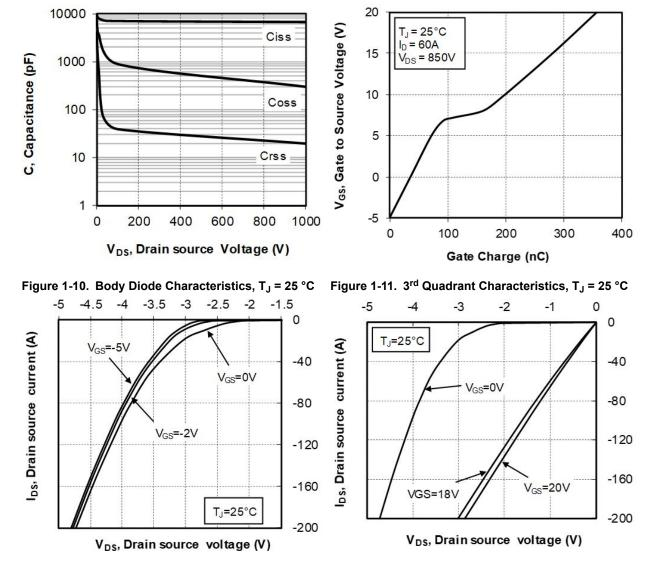
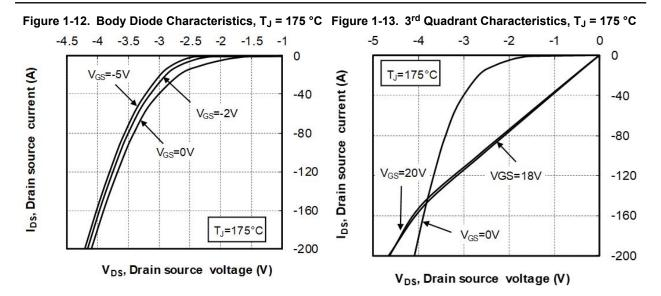


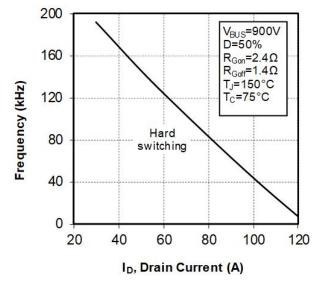
Figure 1-8. Capacitance vs. Drain Source Voltage

Figure 1-9. Gate Charge vs. Gate Source Voltage

Electrical Specifications







Electrical Specifications

1.5 Typical SiC Diode Performance Curves

This section shows the typical SiC diode performance curves of the MSCSM170AM23CT1AG device.

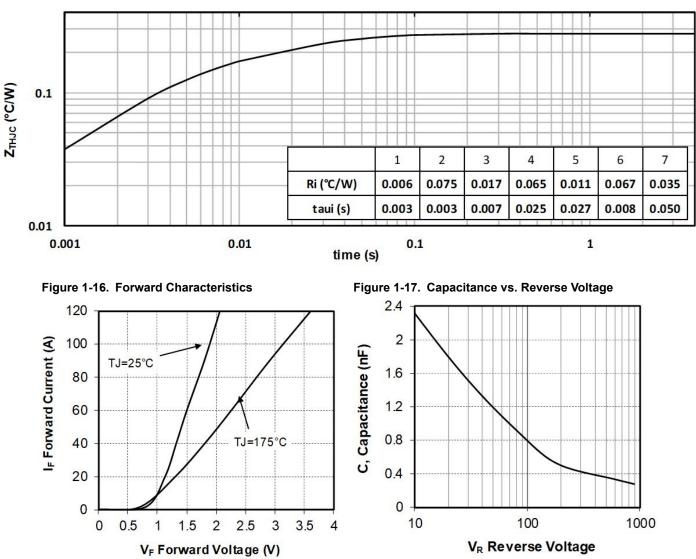


Figure 1-15. Maximum Thermal Impedance

Package Specifications

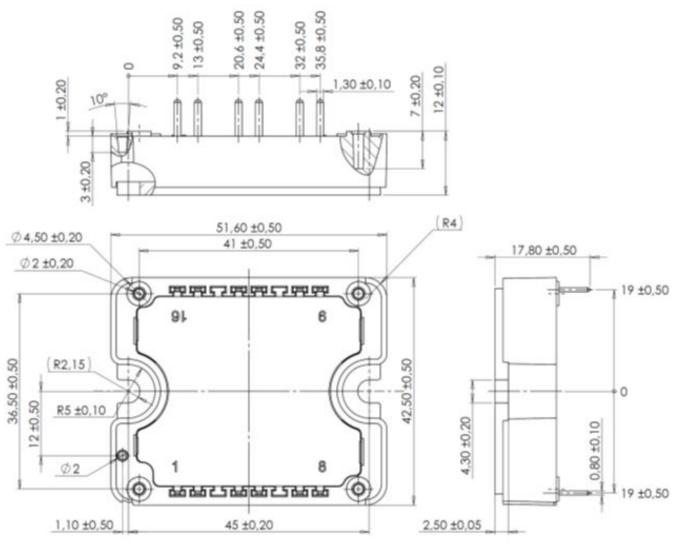
2. Package Specifications

The following section shows the package specification of the MSCSM170AM23CT1AG device.

2.1 Package Outline Drawing

The following figure shows the package outline drawing of the MSCSM170AM23CT1AG device. The dimensions in the following figure are in millimeters.

Figure 2-1. Package Outline Drawing



Note: See AN3500A—Mounting Instructions for SP1F and SP3F Power Modules for more information.

3. Revision History

Revision	Date	Description
A	04/2021	This is the first publication of this document.

The Microchip Website

Microchip provides online support via our website at www.microchip.com/. This website is used to make files and information easily available to customers. Some of the content available includes:

- **Product Support** Data sheets and errata, application notes and sample programs, design resources, user's guides and hardware support documents, latest software releases and archived software
- **General Technical Support** Frequently Asked Questions (FAQs), technical support requests, online discussion groups, Microchip design partner program member listing
- **Business of Microchip** Product selector and ordering guides, latest Microchip press releases, listing of seminars and events, listings of Microchip sales offices, distributors and factory representatives

Product Change Notification Service

Microchip's product change notification service helps keep customers current on Microchip products. Subscribers will receive email notification whenever there are changes, updates, revisions or errata related to a specified product family or development tool of interest.

To register, go to www.microchip.com/pcn and follow the registration instructions.

Customer Support

Users of Microchip products can receive assistance through several channels:

- Distributor or Representative
- Local Sales Office
- Embedded Solutions Engineer (ESE)
- · Technical Support

Customers should contact their distributor, representative or ESE for support. Local sales offices are also available to help customers. A listing of sales offices and locations is included in this document.

Technical support is available through the website at: www.microchip.com/support

Microchip Devices Code Protection Feature

Note the following details of the code protection feature on Microchip devices:

- Microchip products meet the specifications contained in their particular Microchip Data Sheet.
- Microchip believes that its family of products is secure when used in the intended manner and under normal conditions.
- There are dishonest and possibly illegal methods being used in attempts to breach the code protection features of the Microchip devices. We believe that these methods require using the Microchip products in a manner outside the operating specifications contained in Microchip's Data Sheets. Attempts to breach these code protection features, most likely, cannot be accomplished without violating Microchip's intellectual property rights.
- · Microchip is willing to work with any customer who is concerned about the integrity of its code.
- Neither Microchip nor any other semiconductor manufacturer can guarantee the security of its code. Code
 protection does not mean that we are guaranteeing the product is "unbreakable." Code protection is constantly
 evolving. We at Microchip are committed to continuously improving the code protection features of our products.
 Attempts to break Microchip's code protection feature may be a violation of the Digital Millennium Copyright Act.
 If such acts allow unauthorized access to your software or other copyrighted work, you may have a right to sue
 for relief under that Act.

Legal Notice

Information contained in this publication is provided for the sole purpose of designing with and using Microchip products. Information regarding device applications and the like is provided only for your convenience and may be superseded by updates. It is your responsibility to ensure that your application meets with your specifications.

THIS INFORMATION IS PROVIDED BY MICROCHIP "AS IS". MICROCHIP MAKES NO REPRESENTATIONS OR WARRANTIES OF ANY KIND WHETHER EXPRESS OR IMPLIED, WRITTEN OR ORAL, STATUTORY OR OTHERWISE, RELATED TO THE INFORMATION INCLUDING BUT NOT LIMITED TO ANY IMPLIED WARRANTIES OF NON-INFRINGEMENT, MERCHANTABILITY, AND FITNESS FOR A PARTICULAR PURPOSE OR WARRANTIES RELATED TO ITS CONDITION, QUALITY, OR PERFORMANCE.

IN NO EVENT WILL MICROCHIP BE LIABLE FOR ANY INDIRECT, SPECIAL, PUNITIVE, INCIDENTAL OR CONSEQUENTIAL LOSS, DAMAGE, COST OR EXPENSE OF ANY KIND WHATSOEVER RELATED TO THE INFORMATION OR ITS USE, HOWEVER CAUSED, EVEN IF MICROCHIP HAS BEEN ADVISED OF THE POSSIBILITY OR THE DAMAGES ARE FORESEEABLE. TO THE FULLEST EXTENT ALLOWED BY LAW, MICROCHIP'S TOTAL LIABILITY ON ALL CLAIMS IN ANY WAY RELATED TO THE INFORMATION OR ITS USE WILL NOT EXCEED THE AMOUNT OF FEES, IF ANY, THAT YOU HAVE PAID DIRECTLY TO MICROCHIP FOR THE INFORMATION. Use of Microchip devices in life support and/or safety applications is entirely at the buyer's risk, and the buyer agrees to defend, indemnify and hold harmless Microchip from any and all damages, claims, suits, or expenses resulting from such use. No licenses are conveyed, implicitly or otherwise, under any Microchip intellectual property rights unless otherwise stated.

Trademarks

The Microchip name and logo, the Microchip logo, Adaptec, AnyRate, AVR, AVR logo, AVR Freaks, BesTime, BitCloud, chipKIT, chipKIT logo, CryptoMemory, CryptoRF, dsPIC, FlashFlex, flexPWR, HELDO, IGLOO, JukeBlox, KeeLoq, Kleer, LANCheck, LinkMD, maXStylus, maXTouch, MediaLB, megaAVR, Microsemi, Microsemi logo, MOST, MOST logo, MPLAB, OptoLyzer, PackeTime, PIC, picoPower, PICSTART, PIC32 logo, PolarFire, Prochip Designer, QTouch, SAM-BA, SenGenuity, SpyNIC, SST, SST Logo, SuperFlash, Symmetricom, SyncServer, Tachyon, TimeSource, tinyAVR, UNI/O, Vectron, and XMEGA are registered trademarks of Microchip Technology Incorporated in the U.S.A. and other countries.

AgileSwitch, APT, ClockWorks, The Embedded Control Solutions Company, EtherSynch, FlashTec, Hyper Speed Control, HyperLight Load, IntelliMOS, Libero, motorBench, mTouch, Powermite 3, Precision Edge, ProASIC, ProASIC Plus, ProASIC Plus logo, Quiet-Wire, SmartFusion, SyncWorld, Temux, TimeCesium, TimeHub, TimePictra, TimeProvider, WinPath, and ZL are registered trademarks of Microchip Technology Incorporated in the U.S.A.

Adjacent Key Suppression, AKS, Analog-for-the-Digital Age, Any Capacitor, AnyIn, AnyOut, Augmented Switching, BlueSky, BodyCom, CodeGuard, CryptoAuthentication, CryptoAutomotive, CryptoCompanion, CryptoController, dsPICDEM, dsPICDEM.net, Dynamic Average Matching, DAM, ECAN, Espresso T1S, EtherGREEN, IdealBridge, In-Circuit Serial Programming, ICSP, INICnet, Intelligent Paralleling, Inter-Chip Connectivity, JitterBlocker, maxCrypto, maxView, memBrain, Mindi, MiWi, MPASM, MPF, MPLAB Certified logo, MPLIB, MPLINK, MultiTRAK, NetDetach, Omniscient Code Generation, PICDEM, PICDEM.net, PICkit, PICtail, PowerSmart, PureSilicon, QMatrix, REAL ICE, Ripple Blocker, RTAX, RTG4, SAM-ICE, Serial Quad I/O, simpleMAP, SimpliPHY, SmartBuffer, SMART-I.S., storClad, SQI, SuperSwitcher, SuperSwitcher II, Switchtec, SynchroPHY, Total Endurance, TSHARC, USBCheck, VariSense, VectorBlox, VeriPHY, ViewSpan, WiperLock, XpressConnect, and ZENA are trademarks of Microchip Technology Incorporated in the U.S.A. and other countries.

SQTP is a service mark of Microchip Technology Incorporated in the U.S.A.

The Adaptec logo, Frequency on Demand, Silicon Storage Technology, and Symmcom are registered trademarks of Microchip Technology Inc. in other countries.

GestIC is a registered trademark of Microchip Technology Germany II GmbH & Co. KG, a subsidiary of Microchip Technology Inc., in other countries.

All other trademarks mentioned herein are property of their respective companies.

© 2021, Microchip Technology Incorporated, Printed in the U.S.A., All Rights Reserved.

ISBN: 978-1-5224-7997-0

Quality Management System

For information regarding Microchip's Quality Management Systems, please visit www.microchip.com/quality.



Worldwide Sales and Service

MERICAS	ASIA/PACIFIC	ASIA/PACIFIC	EUROPE
Corporate Office	Australia - Sydney Tel: 61-2-9868-6733	India - Bangalore Tel: 91-80-3090-4444	Austria - Wels Tel: 43-7242-2244-39
		India - New Delhi	
Chandler, AZ 85224-6199	China - Beijing		Fax: 43-7242-2244-393
el: 480-792-7200	Tel: 86-10-8569-7000	Tel: 91-11-4160-8631	Denmark - Copenhager
ax: 480-792-7277	China - Chengdu	India - Pune	Tel: 45-4485-5910
echnical Support:	Tel: 86-28-8665-5511	Tel: 91-20-4121-0141	Fax: 45-4485-2829
ww.microchip.com/support	China - Chongqing	Japan - Osaka Tel: 81-6-6152-7160	Finland - Espoo
Veb Address:	Tel: 86-23-8980-9588		Tel: 358-9-4520-820
/ww.microchip.com	China - Dongguan	Japan - Tokyo	France - Paris
tlanta	Tel: 86-769-8702-9880	Tel: 81-3-6880- 3770	Tel: 33-1-69-53-63-20
uluth, GA	China - Guangzhou	Korea - Daegu	Fax: 33-1-69-30-90-79
el: 678-957-9614	Tel: 86-20-8755-8029	Tel: 82-53-744-4301	Germany - Garching
ax: 678-957-1455	China - Hangzhou	Korea - Seoul	Tel: 49-8931-9700
ustin, TX	Tel: 86-571-8792-8115	Tel: 82-2-554-7200	Germany - Haan
el: 512-257-3370	China - Hong Kong SAR	Malaysia - Kuala Lumpur	Tel: 49-2129-3766400
oston	Tel: 852-2943-5100	Tel: 60-3-7651-7906	Germany - Heilbronn Tel: 49-7131-72400
/estborough, MA	China - Nanjing	Malaysia - Penang	
el: 774-760-0087	Tel: 86-25-8473-2460	Tel: 60-4-227-8870	Germany - Karlsruhe
ax: 774-760-0088	China - Qingdao	Philippines - Manila	Tel: 49-721-625370
chicago	Tel: 86-532-8502-7355	Tel: 63-2-634-9065	Germany - Munich
asca, IL	China - Shanghai	Singapore	Tel: 49-89-627-144-0
el: 630-285-0071	Tel: 86-21-3326-8000	Tel: 65-6334-8870	Fax: 49-89-627-144-44
ax: 630-285-0075	China - Shenyang	Taiwan - Hsin Chu	Germany - Rosenheim
allas	Tel: 86-24-2334-2829	Tel: 886-3-577-8366	Tel: 49-8031-354-560
ddison, TX	China - Shenzhen	Taiwan - Kaohsiung	Israel - Ra'anana
el: 972-818-7423	Tel: 86-755-8864-2200	Tel: 886-7-213-7830	Tel: 972-9-744-7705
ax: 972-818-2924	China - Suzhou	Taiwan - Taipei	Italy - Milan
etroit	Tel: 86-186-6233-1526	Tel: 886-2-2508-8600	Tel: 39-0331-742611
ovi, MI	China - Wuhan	Thailand - Bangkok	Fax: 39-0331-466781
el: 248-848-4000	Tel: 86-27-5980-5300	Tel: 66-2-694-1351	Italy - Padova
ouston, TX	China - Xian	Vietnam - Ho Chi Minh	Tel: 39-049-7625286
el: 281-894-5983	Tel: 86-29-8833-7252	Tel: 84-28-5448-2100	Netherlands - Drunen
ndianapolis	China - Xiamen		Tel: 31-416-690399
oblesville, IN	Tel: 86-592-2388138		Fax: 31-416-690340
el: 317-773-8323	China - Zhuhai		Norway - Trondheim
ax: 317-773-5453	Tel: 86-756-3210040		Tel: 47-72884388
el: 317-536-2380			Poland - Warsaw
os Angeles			Tel: 48-22-3325737
ission Viejo, CA			Romania - Bucharest
el: 949-462-9523			Tel: 40-21-407-87-50
ax: 949-462-9608			Spain - Madrid
el: 951-273-7800			Tel: 34-91-708-08-90
aleigh, NC			Fax: 34-91-708-08-91
el: 919-844-7510			Sweden - Gothenberg
ew York, NY			Tel: 46-31-704-60-40
el: 631-435-6000			Sweden - Stockholm
an Jose, CA			Tel: 46-8-5090-4654
el: 408-735-9110			UK - Wokingham
el: 408-436-4270			Tel: 44-118-921-5800
anada - Toronto			Fax: 44-118-921-5820
el: 905-695-1980			
ax: 905-695-2078			